- MACURA -			
- WALDITAL -	Accessory	Application	Publications No.
INSTALLATION	CARGO TRAY	2014 MDX	BII 48821
INSTRUCTIONS			Issue Date
			MAY 2013

PARTS LIST

Cargo Tray Kit P/N 08U45-TZ5-200A

Cargo tray (standard)



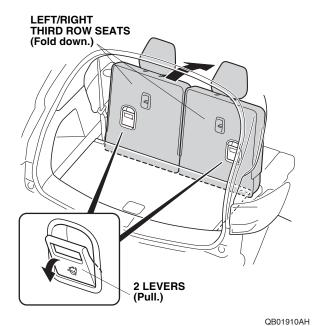
Cargo Tray Kit P/N 08U45-TZ5-200B

Cargo tray (folding)

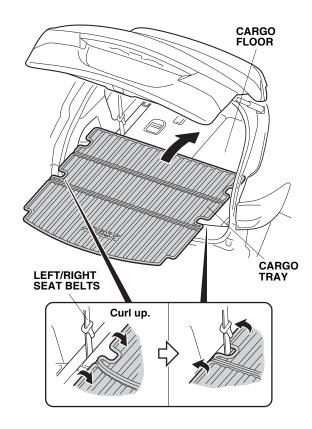


INSTALLATION

1. Pull each lever, and fold down the left and right third row seats.



2. Place the cargo tray on the cargo floor.

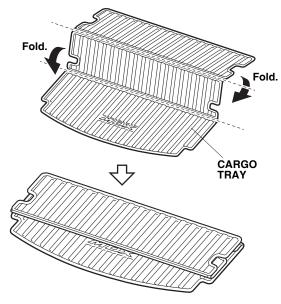


QB02970BH

The cargo tray (folding) can be installed in the folded position.

Folded Position:

• Fold the cargo tray as shown.



QBN1450BH

Place the cargo tray on the cargo floor.

